# MIS 0855 Spring 2015 – Data Science Day 2 – Data, Information, and Knowledge

### Min-Seok Pang

Management Information Systems
Fox School of Business, Temple University
minspang@temple.edu

Jan. 14th, 2015





### **Data, Information, and Knowledge**

- We tend to use data and information interchangeably.
- Can you think of a difference between data, information, and knowledge?



### **Data, Information, and Knowledge**

- Data: Raw, unorganized facts that describe the characters of an event or an object
- Information: Data that is processed and organized with meaning and value
- Knowledge: Collection of information and data that is useful for decision makings



### **Data – Example**

Student	Exam Score	Attendance
Bob	87	90%
Sue	98	100%
Jack	41	30%
Mary	77	80%
Phillip	65	60%
Steve	88	95%
Helen	72	82%

• What information can we find out from this data?



## **Information – Example**

Student	<b>Exam Score</b>	Attendance		
Bob	87	90%	Exam Analysis	<b>5:</b>
Sue	98	100%	Mean	75.4
Jack	41	30%	Median	77
Mary	77	80%	Lowest Score	41 (Jack)
Phillip	65	60%	Highest Score	98 (Sue)
Steve	88	95%		
Helen	72	82%		

• What can we find out from this information?



### **Knowledge – Example**

Student	<b>Exam Score</b>	Attendance		
Bob	87	90%	Exam Analysis:	
Sue	98	100%	Mean 75.4	
Jack	41	30%	Median 77	
Mary	77	80%	Lowest Score 41 (Jac	k)
Phillip	65	60%	Highest Score 98 (Sue	( ز
Steve	88	95%		
Helen	72	82%		

• The students who get lower exam scores also have lower attendance.



### MIS 0855

# **Data** Another **Example**

Comcast Corporation (CMCSA) - Nasda

58.03 ★ 0.81 (1.42%) 10:53AM EST - Nasdaq Real Time Price

Prices						
Date	Open	High	Low	Close	Volume	Adj Close*
Dec 22, 2014	57.22	57.81	57.06	57.22	19,139,100	57.22
Dec 19, 2014	56.16	57.34	56.16	57.17	20,976,200	57.17
Dec 18, 2014	55.40	56.54	54.98	56.29	17,210,100	56.29
Dec 17, 2014	54.74	55.49	54.74	55.34	12,660,600	55.34
Dec 16, 2014	54.81	55.84	54.74	54.81	15,471,600	54.81
Dec 15, 2014	55.68	55.75	54.83	54.94	12,780,100	54.94
Dec 12, 2014	55.00	55.98	54.98	55.35	11,322,400	55.35
Dec 11, 2014	55.73	56.45	55.48	55.90	10,482,700	55.90
Dec 10, 2014	56.02	56.34	55.32	55.57	12,149,600	55.57
Dec 9, 2014	55.94	56.55	55.65	56.19	10,190,800	56.19
aqGS 🌟 Watchlist		56.69	56.02	56.36	9,560,200	56.36
		56.73	56.17	56.34	7,633,500	56.34

57.23 56.10 56.38 15.036.200 56.38 Dec 3, 2014 57.06 57.25 56.52 57.14 10.377,100 57.14 Dec 2, 2014 56.49 57.16 56.30 57.02 9.929.100 57.02 Dec 1, 2014 56.97 56.97 56.28 56.60 11,351,300 56.60 5,535,500 Nov 28, 2014 57.28 57.28 56.78 57.04 57.04 Nov 26, 2014 56.77 56.91 56.45 56.86 9.200.800 56.86 17,547,400 Nov 25, 2014 55.64 56.69 55.40 56.62 56.62 Nov 24, 2014 54.32 55.04 54.26 55.02 12.912.900 55.02 Nov 21, 2014 54.85 55.19 53.86 54.08 18.891.900 54.08 Nov 20, 2014 54.37 54.47 54.05 54.38 9.240.400 54.38 Nov 19, 2014 54.33 54.41 53.91 54.38 16,690,500 54.38 Nov 18, 2014 54.20 54.58 53.77 54.42 13,817,800 54.42 Nov 17, 2014 54.01 54.35 53.69 54.15 13.055.700 54.15 Nov 14, 2014 54.48 54.48 53.77 54.10 10.018.600 54.10 Nov 13, 2014 53.70 54.61 53.41 54.30 20 752 800 54.30

• What kind of information can we get from this data?

http://finance.yahoo.com/g/hp?s=CMCSA

MIS 0855 - Data Science



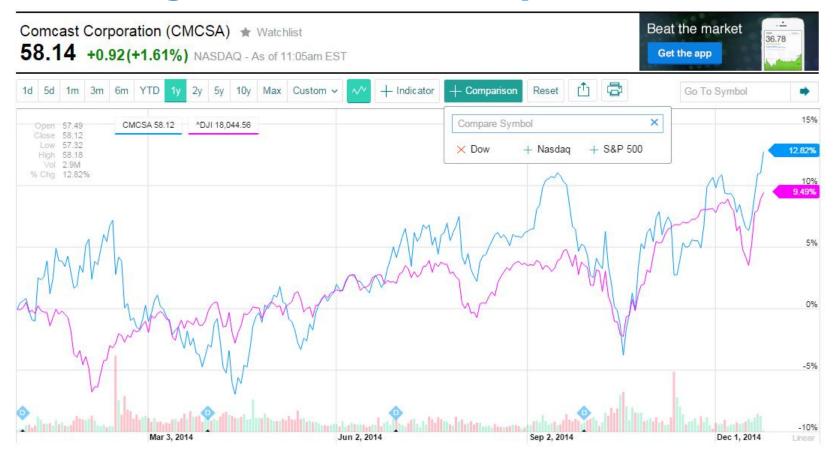
### **Information – Another Example**



Comcast stock has risen by 12.8 for the last one year.

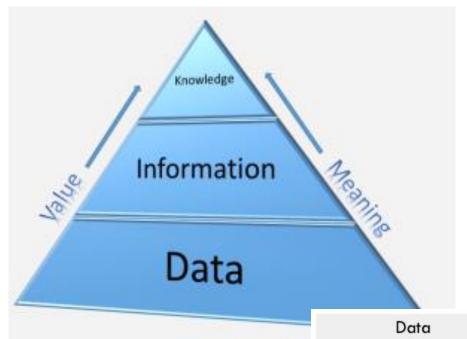


### **Knowledge – Another Example**




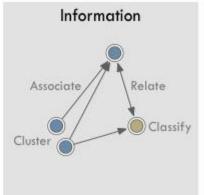
Comcast has outperformed the Dow-Jones Index by 3.33%-point.

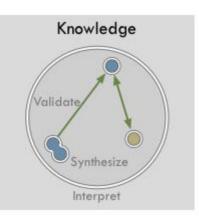




# Other examples in data, information, and knowledge?







http://www.open-bigdata.com/about/http://www.nickdiakopoulos.com/2011/12/16/data-information-knowledge-visualization/