

Design Thinking

MIS3506 * Lavin * Fall 2020

The goal of design "process"

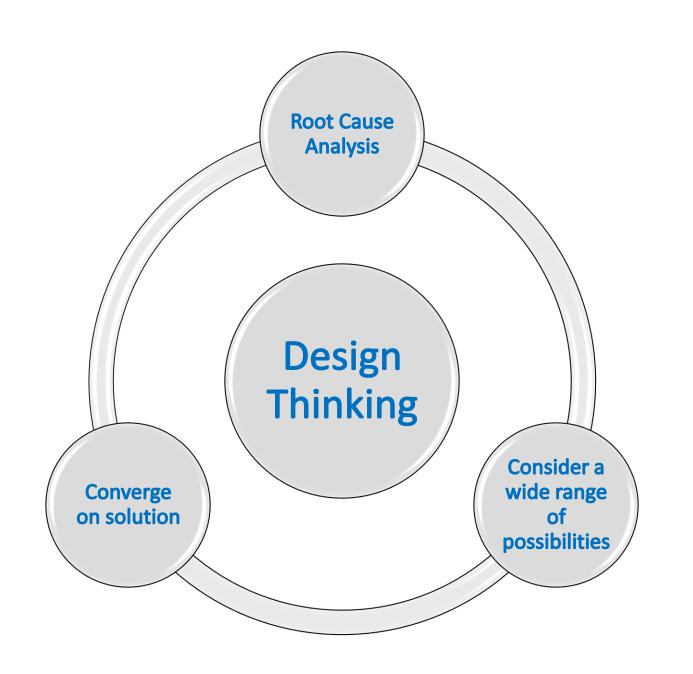
User Insights



Insert Magical Process Here Great Experience, Successful Product



Source: Whalen



What Drives Design?



It is amazing how often people solve the problem before them without bothering to question it. (Norman p. 217)



Good designers first understand the real issue



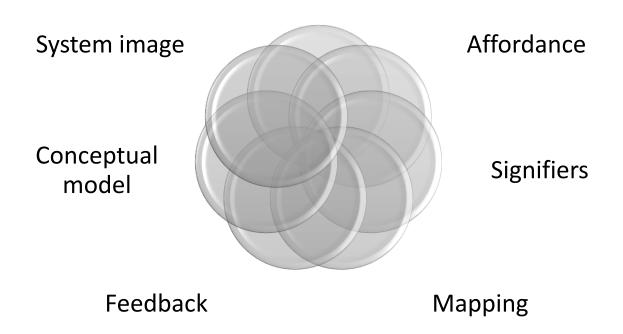
Driven by many things

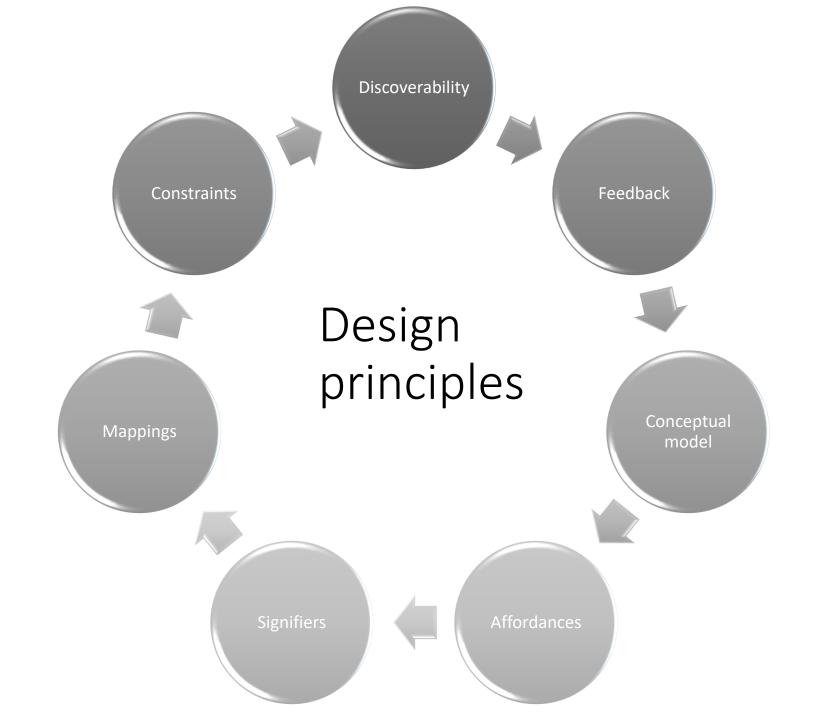


Why do we make products?

The world according to Norman

Discoverability



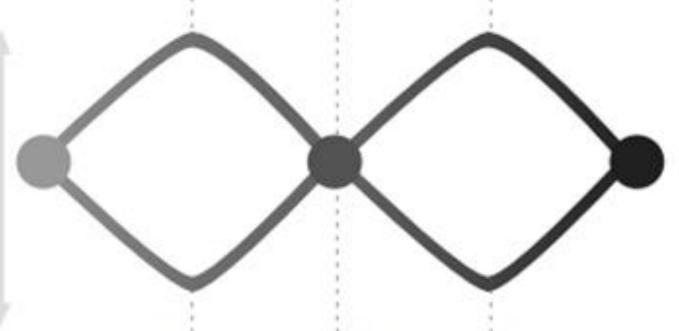




FINDING THE RIGHT PROBLEM

FINDING THE RIGHT SOLUTION

ALTERNATIVES



Divergence Convergence Divergence Convergence

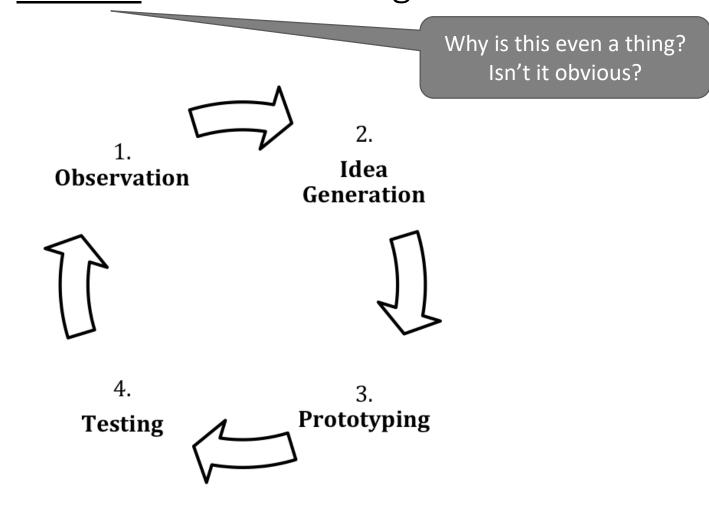
TIME

Human Centered Design

- Focus on human needs, desires, capabilities
- Ensure that people's needs are met
- Usable and understandable products
- Accomplishes desired tasks
- Experience is positive & enjoyable



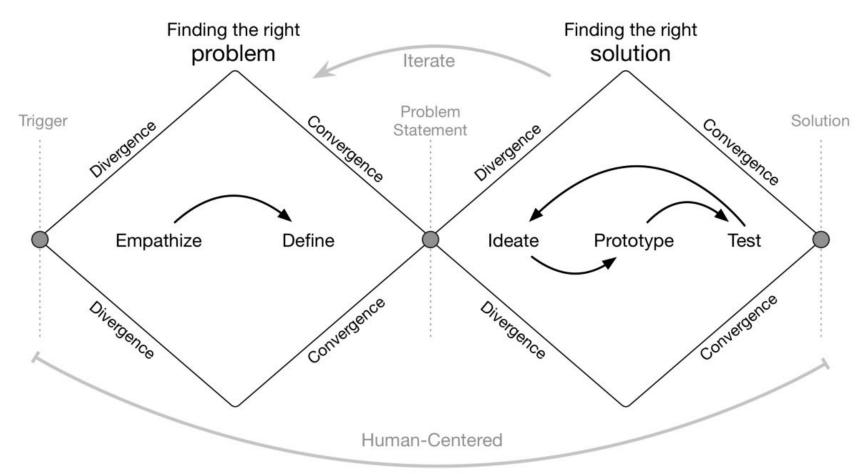
Norman's <u>Human</u> Centered Design



Is this applicable in today's APP centric 'lets make the users do the work' world?

The New Double Diamond Model of Design Thinking





Effective design satisfies

- Shape and form
- Cost and efficiency
- Reliability
- Effectiveness
- Understandability & usability
- Please of appearance
- Joy of Actual Use
- Pride of Ownership

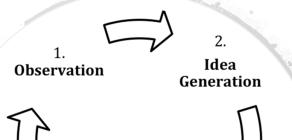


Observation

- Research the people and how they use the system
- Understand interests, true needs, motivations
- Natural environment



Ideation/Idea Generation



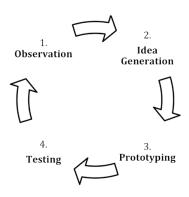
4. Testing Prototyping











Prototyping

Testing


1. Observation Idea Generation





4. Testing

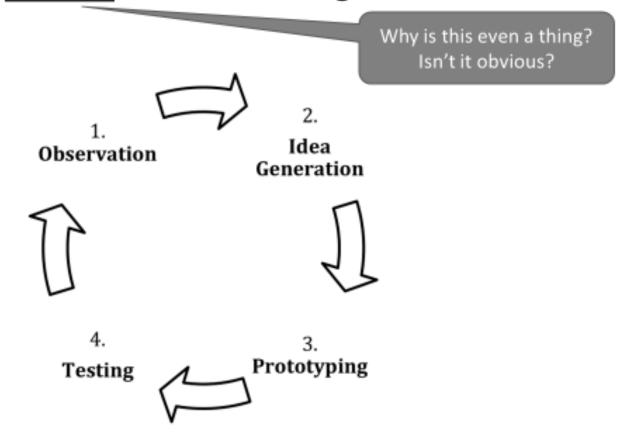




Iteration

- Requirements are determined by watching people in their natural environments
 - People can't always voice their needs
 - Repeated study and testing!
 - Each cycle removes the fog, gain more clarity
 - When does it end? It depends!


Norman's Human Centered Design



Is this applicable in today's APP centric 'lets make the users do the work' world?

ACD & Tasks vs. Activities

- Design for the Activity the task is the support!
- Focusing on specific tasks is too limiting what do you want





A very old saw to grind – design vs. marketing

According to Spock





Need vs. want



CREATE REQUISITION









Do you love or hate standards?

"Human Interface Guidelines"

Modal Sheets

A custom modal sheet is a full-screen view that slides over your app's current screen. Use this type of sheet when you want to present a custom interface modally. The top-left corner of the modal sheet is reserved for the Close button, which dismisses the interface. The Close button is always white.



Retitle the Close button if doing so makes sense. Apple Watch supplies a default title for the Close button, but you can change it to convey a different meaning. The most common alternate titles for this button are Done and Dismiss.



Don't use "Back" or "<" in the Close button title. You don't want your custom Close button title to mislead users into thinking that the sheet is part of a hierarchical navigation interface.



Don't use the Close button to title the page. If the Close button looks like a page or an app title, or if its title is empty, users won't know how to dismiss the modal sheet.



Play

Avoid displaying a second modal sheet from an existing modal sheet. When users close a modal sheet, they expect to return to the main app interface.

And more...

